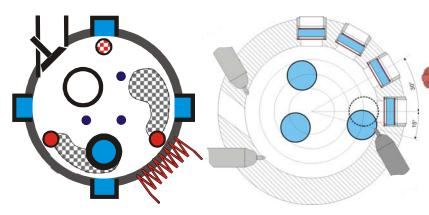

Task 2.1 Highlights

Advanced Test Facility – from concept to final design

left: first sketch of conceptcenter: further elaborated outline

right:3-D view of final design





WÄRTSILÄ

© Wärtsilä 1

Task 2.1 Highlights

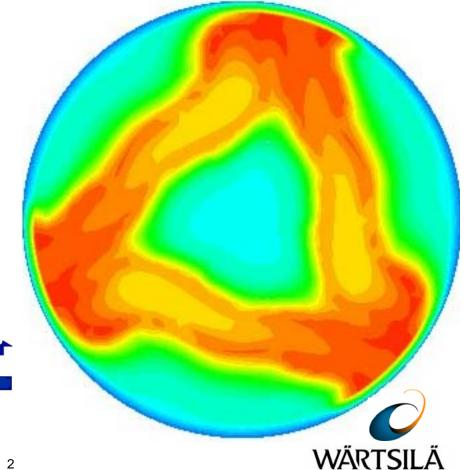
Simulation of spray, combustion and emissions formation

engine application examples: temperature distributions on vertical (four-stroke) and horizontal (two-stroke) cuts through combustion chamber (images scaled according to effective dimension ratios)



■ W20

■ W46



© Wärtsilä 2